



MIC-2511

index: WMGBMIC2511

\mathtt{SPD}

testing surge protecting devices

FPA

measurements in EPA areas

1500 V

upper limit of voltage measurement















For measurement of wiring in houses



For measurement of wires and cables



For measurement of pole transformer substations



surement of street lighting power cables



For measurement of telephone wiring



For measurements of pre-insulated pipes



For measurements of PV installations




For measurements in EPA areas


Measure insulation resistance up to 2 $T\Omega$

Features

- Measurement voltage within the range of 10...2500 V: selected from 10 V, 25 V, 100 V, 250 V, 500 V, 1000 V, 2500 V or 10...2500 V selected in steps of 10 V
- Insulation resistance measurements with a voltage of 10 V of the supervisory loop of fire alarm systems
- Testing surge protecting devices (SPD)
- Charts plotted on display during measurements
- Measurements in electrostatic protected areas (EPA)
- Correction of insulation resistance result to reference temperature
- Continuous reading of measured insulation resistance or leakage current
- Automatic discharge of the measured object's capacitance upon completion of insulation resistance measurement
- Sound signaling of five-second time intervals, facilitating capture of time characteristics
- Timing of measurement times T₁, T₂ and T₃ for measurement of one or two absorption coefficients (Ab1, Ab2 or DAR, PI) within the range of 1... 600 s
- Automatic measurement of all resistance combinations of 3-, 4- and 5-core cords and power cords by means of the optional AutoISO-2511 adapter
- Reading of actual measurement voltage during measurement
- Measurement current ≤2 mA
- Protection against measurement of live objects
- Two- or three-lead method of insulation resistance measurement









Additional features

- Measurement of leakage current during measurement of R_{ISO}
- Capacitance measurement during measurement of R_{iso}
- Low-voltage measurement of circuit continuity and resistance
- Temperature measurement (with the use of the optional ST-1 temperature probe)
- Measurement of direct and alternating voltages within the range of 0...1500 V
- 9999-entry memory, data transmission to PC via USB cable
- Power supplied by rechargeable battery
- Backlit keyboard
- The instrument meets the requirements laid down by standard EN IEC 61557

Application

This insulation resistance meter is a device with a wide range of applications. It may be successfully operated both in residential construction industry and for inspecting industrial systems or traction networks. Due to its characteristics – excellent performance, low power consumption from batteries, the option of charging during measurements, convenience of use and a high ingress protection level – it is often used by electricians working in maintenance teams, testing motors, cables, street lighting or at the construction and maintenance of photovoltaic systems. The device perfectly matches the needs of installers of telecommunications networks and operators of district heating networks, where the inspection of alarm system on insulated pipes is necessary.

Features

The meter may be used to measure the insulation resistance using test voltage up to 2500 V. When testing cables, it automatically discharges their load at the moment of completing the measurement. Together with the **PRZ-2 (kit for measuring resistance in zones with ESD protection)**, it is a comprehensive tool for technicians dealing with the protection of plants against static electricity.

The device allows safety control of **residential, commercial and industrial electrical installations**. Measurements can be easily automated with **AutoISO-2511** adapter for automatic insulation resistance test of 3-, 4- and 5-conductor cables, without switching.

MIC-2511 allows user to measure the continuity of protective conductors and equipotential bondings with current exceeding 200 mA in both directions. The meter has a built-in voltmeter of AC and DC voltages in the range of up to $1500 \ V$.

Extensive memory allows the device to record and send to a computer nearly **10,000 measurement results**.

Built-in help system

The device has built-in help screens with measurement diagrams. Thanks to this you can easily and quickly check and make sure how to connect to a given system depending on the type of performed measurement.

Communication and software

You can easily transfer measurement data to your computer via USB port. In order to generate a report on measurements for electric shock protection, use **Sonel Reports PLUS** software. Saving the downloaded data to the simplest formats and printing is provided by free **Sonel Reader** software.

page 2 / 6 sonel.com

Specifications

Insulation resistance measurement -

Measurement range acc. to EN IEC 61557-2 for $R_{ISOnom}/I_{ISOnom}...\le 2 T\Omega$ ($I_{ISO}=1.6$ mA)

ISOmin ISOnom ISOnom	\ ISO	
Range	Resolution	Accuracy
0.0999.9 kΩ	0.1 kΩ	_
1.0009.999 ΜΩ	0.001 ΜΩ	
10.0099.99 ΜΩ	0.01 ΜΩ	
100.0999.9 ΜΩ	0.1 ΜΩ	±(3% m.v. + 20 digits)
1.0009.999 GΩ	0.001 GΩ	±(3%111.v. + 20 digits)
10.0099.99 GΩ	0.01 GΩ	
100.0999.9 GΩ	0.1 GΩ	
1.0002.000 ΤΩ	0.001 ΤΩ	

Values of measured resistance depending on measurement voltage

Measurement range
10 GΩ
20 GΩ
50 GΩ
100 GΩ
250 GΩ
500 GΩ
1.00 ΤΩ
2.00 ΤΩ

DC and AC voltage measurement -

Range	Resolution	Accuracy
01500 V	1 V	±(3% m.v. + 2 digits)

• frequency range: 45...65 Hz

Capacitance measurement -

Range	Resolution	Accuracy
0999 nF	1 nF	±(5% m.v. + 5 digits)
1.009.99 µF	0.01 μF	

Continuity test with current 200 mA

Measurement range acc. to EN IEC 61557-2: 0.10...999 $\boldsymbol{\Omega}$

Range	Resolution	Accuracy
0.0019.99 Ω	0.01 Ω	1/20/ m v 1 2 digita)
20.0199.9 Ω	0.1 Ω	- ±(2% m.v. + 3 digits)
200999 Ω	1 Ω	±(4% m.v. + 3 digits)

Temperature measurement —

Range	Resolution	Accuracy
-40.099.9°C	0.1°C	±(3% m.v. + 8 digits)
-40.0211.8°F	0.1°F	±(3% m.v. + 16 digits)

Insulation resistance measurement in EPA areas -

Range for U _n = 10 V	Resolution	Accuracy
0.0999.9 kΩ	0.1 kΩ	
1.09.999 ΜΩ	0.001 ΜΩ	
10.0099.99 ΜΩ	0.01 ΜΩ	±(8% m.v. + 20 digits)
100.0999.9 ΜΩ	0.1 ΜΩ	
1.010.0 GΩ	0.1 GΩ	

Range for U _n = 100 V	Resolution	Accuracy
0.0999.9 kΩ	0.1 kΩ	
1.0009.999 ΜΩ	0.001 ΜΩ	
10.0099.99 ΜΩ	0.01 ΜΩ	1/20/
100.0999.9 ΜΩ	0.1 ΜΩ	±(3% m.v. + 20 digits)
1.0009.999 GΩ	0.001 GΩ	
10.0099.99 GΩ	0.01 GΩ	
100.0200.0 GΩ	0.1 GΩ	±(8% m.v. + 20 digits)

Range for U _n = 500 V	Resolution	Accuracy
0.0999.9 kΩ	0.1 kΩ	±(3% m.v. + 20 digits)
1.0009.999 MΩ	0.001 ΜΩ	
10.0099.99 ΜΩ	0.01 ΜΩ	
100.0999.9 ΜΩ	0.1 ΜΩ	
1.0009.999 GΩ	0.001 GΩ	
10.0099.99 GΩ	0.01 GΩ	
100.0999.9 GΩ	0.1 GΩ	±(8% m.v. + 20 digits)
1000 GΩ	1 GΩ	
1000 GΩ "m.v." - measured value	1 GΩ	`

Other technical data -

type of insulation acc. to EN 61010-1 and EN IEC 61557	double
measurement category acc. to EN IEC 61010-2-030	
rated operating altitude ≤2000 m	CAT IV 600 V
rated operating altitude ≤3000 m	CAT III 600 V
degree of housing protection acc. to EN 60529	IP65
power supply of the meter	Li-Ion 10.8 V 3.5 Ah rechargeable battery
dimensions	234 x 169 x 70 mm 9.2" x 6.6" x 2.8"
meter weight	ca. 1.3 kg ca. 2.9 lbs
storage temperature	-25°C+70°C -13°F+158°F
operating temperature	-20°C+50°C -4°F +122°F
humidity	20%90%
reference temperature	+23°C ± 2°C
reference humidity	40%60%
display	graphical 5.6" LCD
number of R _{Iso} measurements acc. to EN IEC 61557-2 with battery power supply	min. 600
memory of measurement results	9999 results
data transmission	USB
quality standard for design, construction and manufacturing compliant with	ISO 9001 ISO 14001, ISO 45001
the device meets the requirements of	EN 61010-1, EN IEC 61557 EN IEC 61010-2-030
the product meets EMC requirements (immunity for industrial environment) according to the following standards	EN IEC 61326-1 EN IEC 61326-2-2

page 3 / 6 sonel.com

Standard accessories



Shielded test lead with banana plugs, 5 kV, 1.8 m, black

WAPRZ1X8BLBB



Test lead with banana plugs, 5 kV, 1.8 m, red

WAPRZ1X8REBB



Test lead with banana plugs, 5 kV, 1.8 m, blue

WAPRZ1X8BUBB



Black "crocodile" clip 11 kV 32 A

WAKROBL32K09



Red "crocodile" clip 11 kV 32 A

WAKRORE32K09



Blue "crocodile" clip 11 kV 32 A

WAKROBU32K09



Test probe with banana socket; 5 kV; black

WASONBLOGB2



Test probe with banana socket; 5 kV; red

WASONREOGB2



USB cable type C

WAPRZUSBC



Li-Ion 10.8 V 3.5 Ah rechargeable battery

WAAKU29



Z-32 power supply

WAZASZ32



USB-A/USB-C adapter

WAADAUSBAUSBC



M-6 carrying case

WAFUTM6



Strap

WAPOZPAS6



Factory calibration certificate



page 4 / 6 sonel.com

Optional accessories



AutoISO-2511 adapter

WAADAAISO2511



CS-1 cable simulator

WAADACS1



CS-5kV calibration box

WAADACS5KV



Test lead 5 m / 10 m, black, 5 kV (banana plugs, shielded)

WAPRZ005BLBBE5K WAPRZ010BLBBE5K



Test lead 5 m / 10 m, red, 5 kV (banana plugs, shielded)

WAPRZ005REBB5K WAPRZ010REBB5K



Test lead 5 m / 10 m, blue, 5 kV (banana plugs, shielded)

WAPRZ005BUBB5K WAPRZ010BUBB5K



Probe for measuring resistance in zones with ESD protection

WASONPRS2



L-7 carrying case

WAWALL7



PRS-1 resistance test probe

WASONPRS1



Probe for measuring resistance in zones with ESD protection with a case

WASONPRS2KIT



Kit for measuring resistance in zones with ESD protection

WASONPRZ2



ST-1 temperature probe

WASONT1



M-15 carrying case

WAFUTM15



Hanging strap

WAPOZSZE5



Sonel Reader PC software

WAPROREADER



Sonel Reports PLUS software

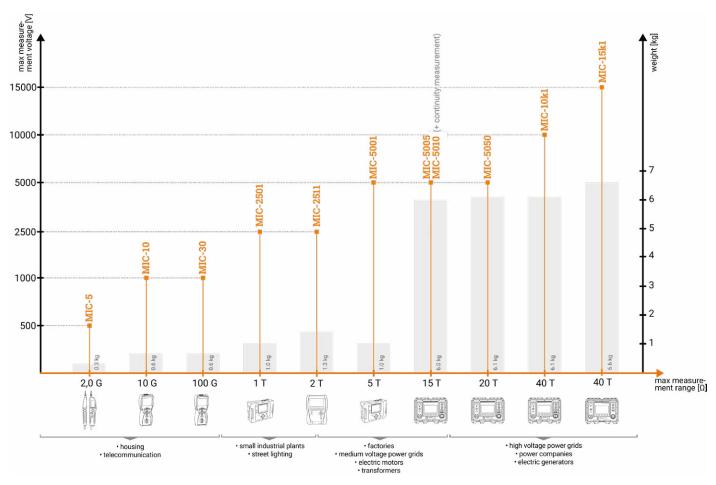
WAPROREPORTSPLUS



Calibration certificate with accreditation

page 5 / 6

sonel.com





page 6 / 6 sonel.com